HAUL 1 LIGHT SURFACE

D92102R9-

base number

Finish Options

1.To build a product code in our configurator select the specify button on the base model # product page

2. To build a manual product code on this datasheet choose from the options listed below in blue font and add the suffix to the base model #

GENERAL

Series: Haul	
Subseries: Haul 1 Light	
Brand: Milan	
Division: Design	
Mounting Type: Surface	
Mounting Location: Ceiling	
Subcategory: Downlight	

Mounting Location. Centing
Subcategory: Downlight
PHYSICAL
Shape: Cylinder
Diameter (mm): 55
Diameter (in): 2 ³ / ₁₆
Height (mm): 127
Height (in): 5
Max. Overall Height (mm): 199
Max. Overall Height (in): $7^{13}/_{16}$
Extension (mm): 72
Extension (in): 2 ¹³ / ₁₆
Light Distribution: Adjustable / Direct
Fixture Finish: MWL / MBQ
Fixture Material: Extruded Aluminum

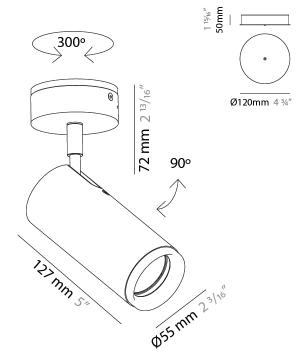
Light Distribution: Adjustable / Direct
Fixture Finish: MWL / MBQ
Fixture Material: Extruded Aluminum
ELECTRICAL
Lamp Type: LED
Input Wattage (W): 5
Dimming: Electronic Low Voltage Dimming
Input Voltage (V): 120Vac Direct Line
LED
Number of LEDs: 1
Color Temperature (°K): 3000
Max. Delivered Lumen (lm): 500
CRI: >90 CRI
Lamp Life (hrs): 50000
OPTICAL
Beam Angle: 35
Adjustability: Rotational 300°; Tilt 90°

RATINGS AND CERTIFICATIONS

Certified By: Certified for North American Standards







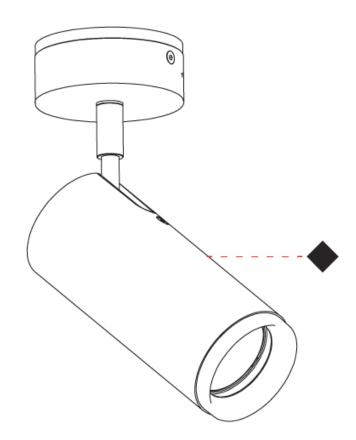




HAUL 1 LIGHT SURFACE

D92102R9-

PROJECT	
TYPE	
SPECIFIER	
QUANTITY	
DATE	







D92105R9-

base number

Options

1.To build a product code in our configurator select the specify button on the base model # product page

2. To build a manual product code on this datasheet choose from the options listed below in blue font and add the suffix to the base model #

GENERAL

Series: Haul	
Subseries: Haul - Ceiling	
Brand: Milan	
Division: Design	
Mounting Type: Surface	
Mounting Location: Ceiling	
Subcategory: Downlight	

PHYSICAL

Shape: Cylinder
Diameter (mm): 40
Diameter (in): 1 1/16
Height (mm): 153
Height (in): 6
Light Distribution: Direct
Fixture Finish: MWL / MBQ
Fixture Material: Extruded Aluminum

ELECTRICAL

Lamp Type: LED	
Input Wattage (W): 5	
Dimming: Electronic Low Voltage Dimming	
Input Voltage (V): 120Vac Direct Line	

LED

Number of LEDs: 1	
Color Temperature (°K): 3000	
Max. Delivered Lumen (lm): 500	
CRI: >90 CRI	
Lamp Life (hrs): 50000	

OPTICAL

Beam Angle: 35

RATINGS AND CERTIFICATIONS

 $\underline{\hbox{Certified By: Certified for North American Standards}}$







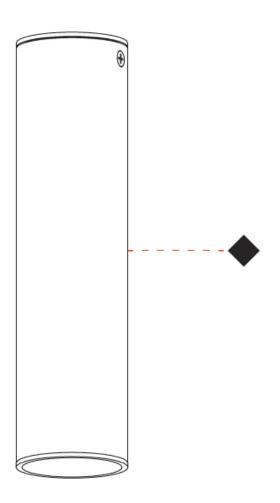
Ø40 mm 1 9/16"





D92105R9-

PROJECT	
TYPE	
SPECIFIER	
QUANTITY	
DATE	





HAUL - CEILING SURFACE

D92247-

base number

Options

 $1. To \ build\ a\ product\ code\ in\ our\ configurator\ select\ the\ specify\ button\ on\ the\ base\ model\ \#\ product\ page$

2. To build a manual product code on this datasheet choose from the options listed below in blue font and add the suffix to the base model #

GENERAL

Series: Haul	
Subseries: Haul - Ceiling	
Brand: Milan	
Division: Design	
Mounting Type: Surface	
Mounting Location: Ceiling	
Subcategory: Spots	

PHYSICAL	
Shape: Cylinder	
Diameter (mm): 40	
Diameter (in): 1 % 16	
Length (mm): 98	
Length (in): 3 $\frac{7}{18}$	
Height (mm): 160	
Height (in): 6 ⁵ / ₁₆	
Light Distribution: Adjustable / Direct	
Fixture Finish: MWL / MBQ	
Fixture Material: Extruded Aluminum	

ELECTRICAL

Lamp Type: LED
Input Wattage (W): 5
Dimming: Electronic Low Voltage Dimming
Input Voltage (V): 120Vac Direct Line
LED
Number of LEDs: 1
Color Temperature (°K): 3000
Max. Delivered Lumen (lm): 500
CRI: >90 CRI

OPTICAL

Beam Angle: 35

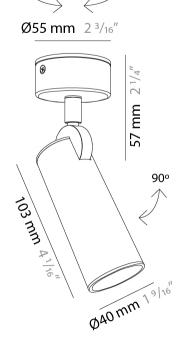
Lamp Life (hrs): 50000

Adjustability: Rotational 300°; Tilt 90°

RATINGS AND CERTIFICATIONSCertified By: Certified for North American Standards





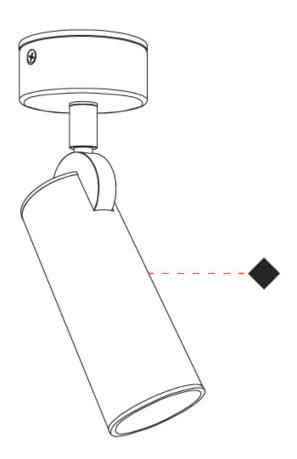






D92247-

PROJECT	
ТУРЕ	
SPECIFIER	
QUANTITY	
DATE	







D92249-

base number

Options

 $1. To \ build\ a\ product\ code\ in\ our\ configurator\ select\ the\ specify\ button\ on\ the\ base\ model\ \#\ product\ page$

2. To build a manual product code on this datasheet choose from the options listed below in blue font and add the suffix to the base model #

GENERAL

Series: Haul	
Subseries: Haul - Ceiling	
Brand: Milan	
Division: Design	
Mounting Type: Surface	
Mounting Location: Ceiling	
Subcategory: Downlight	

PHYSICAL

FHISICAL
Shape: Cylinder
Diameter (mm): 55
Diameter (in): 2 ³ / ₁₆
Height (mm): 93
Height (in): 3 11/16
Light Distribution: Direct
Fixture Finish: MWL / MBQ
Fixture Material: Extruded Aluminum

ELECTRICAL

Lamp Type: LED
Input Wattage (W): 7
Dimming: Electronic Low Voltage Dimming
Input Voltage (V): 120Vac Direct Line

LED	
Number of LEDs: 1	
Color Temperature (°K): 3000	
Max. Delivered Lumen (lm): 655	
CRI: >90 CRI	
Lamp Life (hrs): 50000	
ODTICAL	

OPTICAL

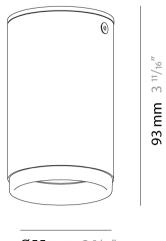
Beam Angle: 35

RATINGS AND CERTIFICATIONS

Certified By: Certified for North American Standards







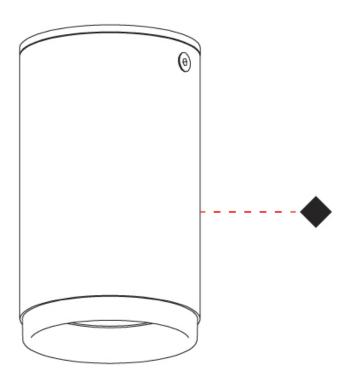
Ø55 mm 2 3/16"





D92249-

PROJECT		
TYPE		
SPECIFIER		
QUANTITY		
DATE		







D92250-

base number

Options

1.To build a product code in our configurator select the specify button on the base model # product page

2. To build a manual product code on this datasheet choose from the options listed below in blue font and add the suffix to the base model #

GENERAL

Series: Haul
Subseries: Haul - Ceiling
Brand: Milan
Division: Design
Mounting Type: Surface
Mounting Location: Ceiling
Subcategory: Downlight

PHYSICAL

Shape: Cylinder
Diameter (mm): 55
Diameter (in): 2 ½
Height (mm): 210
Height (in): 8 1/4
Light Distribution: Direct
Fixture Finish: MWL / MBQ
Fixture Material: Extruded Aluminum

ELECTRICAL

Lamp Type: LED
Input Wattage (W): 7
Dimming: Electronic Low Voltage Dimming
Input Voltage (V): 120Vac Direct Line
LED

LED	
Number of LEDs: 1	
Color Temperature (°K): 3000	
Max. Delivered Lumen (lm): 655	
CRI: >90 CRI	
Lamp Life (hrs): 50000	

OPTICAL

Beam Angle: 35

RATINGS AND CERTIFICATIONS

Certified By: Certified for North American Standards







Ø55 mm 2 3/16"





D92250-

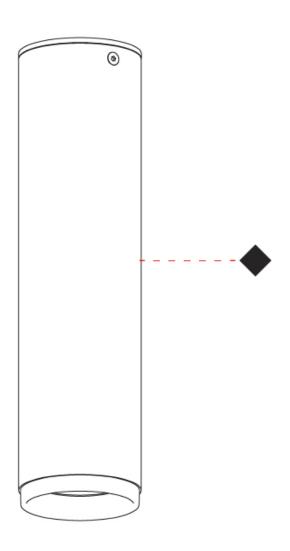
PROJECT

TYPE

SPECIFIER

QUANTITY

DATE







HAUL - WALL SURFACE

D93203R9-

base number

Options

1.To build a product code in our configurator select the specify button on the base model # product page

2. To build a manual product code on this datasheet choose from the options listed below in blue font and add the suffix to the base model #

GENERAL

Series: Haul	
Subseries: Haul - Wall	
Brand: Milan	
Division: Design	
Mounting Type: Surface	
Mounting Location: Wall	
Subcategory: On/Off Switch	

Mounting Type: Surface
Mounting Location: Wall
Subcategory: On/Off Switch
PHYSICAL
Shape: Cylinder
Diameter (mm): 40
Diameter (in): 1 % 16
Length (mm): 65
Length (in): 2 ⁹ / ₁₆
Height (mm): 100
Height (in): 3 15/16
Extension (mm): 78
Extension (in): 3 ½
Light Distribution: Adjustable / Direct
Fixture Finish: MWL / MBQ
Fixture Material: Extruded Aluminum
ELECTRICAL

Fixture Finish: MWL / MBQ
Fixture Material: Extruded Aluminum
ELECTRICAL
Lamp Type: LED
Input Wattage (W): 5
Dimming: Electronic Low Voltage Dimming
Input Voltage (V): 120Vac Direct Line
LED
Number of LEDs: 1
Color Temperature (°K): 3000
Max. Delivered Lumen (lm): 500
CRI: >90 CRI
Lamp Life (hrs): 50000
OPTICAL
Beam Angle: 35

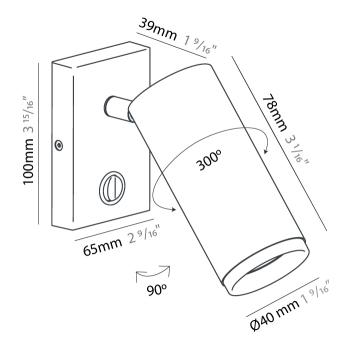
Adjustability: Rotational 300°; Tilt 90°

RATINGS AND CERTIFICATIONS

Certified By: Certified for North American Standards







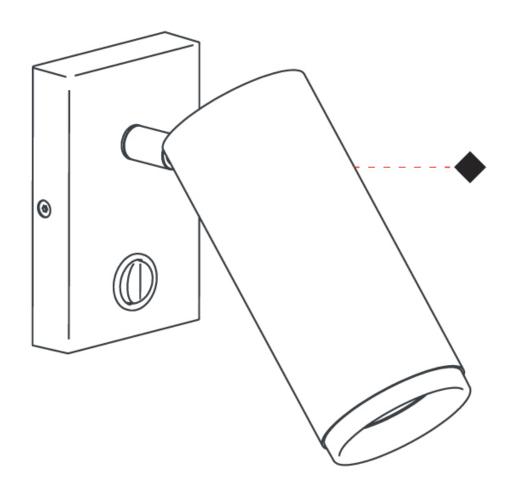




HAUL - WALL SURFACE

D93203R9-

PROJECT	
ТҮРЕ	
SPECIFIER	_
QUANTITY	
DATE	





HAUL - WALL SURFACE

D93243-

base number

Options

1.To build a product code in our configurator select the specify button on the base model # product page

2. To build a manual product code on this datasheet choose from the options listed below in blue font and add the suffix to the base model #

GENERAL

Series: Haul	
Subseries: Haul - Wall	
Brand: Milan	
Division: Design	
Mounting Type: Surface	
Mounting Location: Wall	
Subcategory: On/Off Switch	

Mounting Location: Wall
Subcategory: On/Off Switch
PHYSICAL
Shape: Cylinder
Diameter (mm): 55
Diameter (in): 1 $^{9}\!\!/_{16}$
Length (mm): 83
Length (in): 3 1/4
Height (mm): 100
Height (in): 3 15/16
Extension (mm): 120
Extension (in): 4 ³ / ₄
Light Distribution: Adjustable / Direct
Fixture Finish: MWL / MBQ
Fixture Material: Extruded Aluminum
FLECTRICAL

ELECTRICAL

Lamp Type: LED
Input Wattage (W): 7
Dimming: Electronic Low Voltage Dimming
Input Voltage (V): 120Vac Direct Line
LED
Number of LEDs: 1
Color Temperature (°K): 3000
Max. Delivered Lumen (lm): 665
CRI: >90 CRI
Lamp Life (hrs): 50000
OPTICAL
Beam Angle: 35

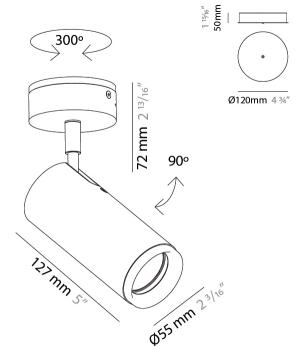
Beam Angle: 35

RATINGS AND CERTIFICATIONS

Certified By: Certified for North American Standards
IP rating: IP20







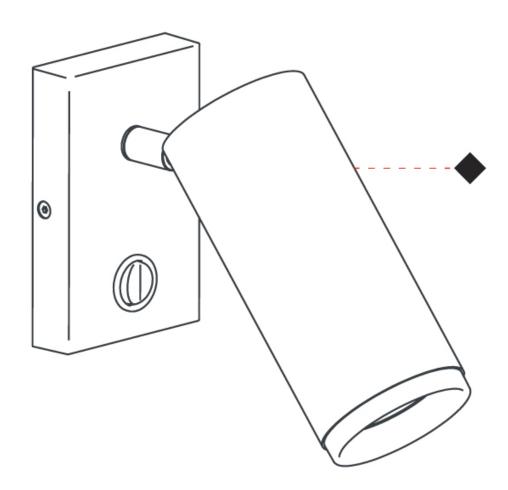




HAUL - WALL SURFACE

D93243-

PROJECT	
ТҮРЕ	
SPECIFIER	
QUANTITY	
DATE	





HAUL - WALL SURFACE

D93244-

base number

Finish Options

 $1. To \ build\ a\ product\ code\ in\ our\ configurator\ select\ the\ specify\ button\ on\ the\ base\ model\ \#\ product\ page$

2. To build a manual product code on this datasheet choose from the options listed below in blue font and add the suffix to the base model #

GENERAL

Series: Haul	
Subseries: Haul - Wall	
Brand: Milan	
Division: Design	
Mounting Type: Surface	
Mounting Location: Wall	
Subcategory: On/Off Switch	

PHYSICAL

PHISICAL
Shape: Cylinder
Diameter (mm): 40
Diameter (in): 1 1/16
Length (mm): 85
Length (in): 3 3/8
Extension (mm): 120
Extension (in): 4 ³ / ₄
Light Distribution: Adjustable / Direct
Fixture Finish: MWL / MBQ
Fixture Material: Extruded Aluminum

ELECTRICAL


Lamp Type: LED	
Input Wattage (W): 5	
Dimming: Electronic Low Voltage Dimming	
Input Voltage (V): 120Vac Direct Line	
LED	
Number of LEDs: 1	
Color Temperature (°K): 3000	
Max. Delivered Lumen (lm): 500	
CRI: >90 CRI	
Lamp Life (hrs): 50000	

OPTICAL

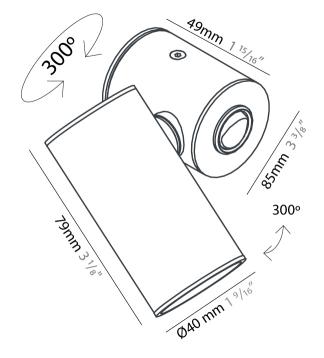
Beam Angle: 35

RATINGS AND CERTIFICATIONS

Certified By: Certified for North American Standards












HAUL - WALL SURFACE

D93244-

PROJECT	
ТҮРЕ	
SPECIFIER	
QUANTITY	
DATE	





HAUL TRACK

D96070-

base number

Options

1.To build a product code in our configurator select the specify button on the base model # product page

2. To build a manual product code on this datasheet choose from the options listed below in blue font and add the suffix to the base model #

GENERAL

Series: Haul Brand: Milan Division: Design Mounting Type: Track Mounting Location: Ceiling Subcategory: Spots

PHYSICAL Shape: Cylinder Diameter (mm): 40 Diameter (in): 1 $\frac{9}{16}$ Height (mm): 203 Height (in): 8 Max. Overall Height (mm): 1300 Max. Overall Height (in): 51 $\frac{3}{16}$ Light Distribution: Direct Fixture Finish: MWL / MBQ Fixture Material: Extruded Aluminum

ELECTRICAL

Lamp Type: LED Input Wattage (W): 5 Dimming: Electronic Low Voltage Dimming Input Voltage (V): 120Vac Direct Line

LED

Number of LEDs: 1 Color Temperature (°K): 3000 Max. Delivered Lumen (lm): 500 CRI: >90 CRI Lamp Life (hrs): 50000

OPTICAL


Reflector°: 35 Beam Angle: 35

RATINGS AND CERTIFICATIONS

Certified By: Certified for North American Standards







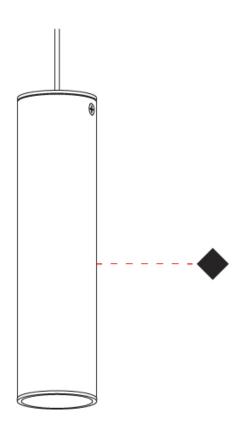




HAUL TRACK

D96070-

PROJECT		
TYPE		
SPECIFIER		
QUANTITY		
DATE		





HAUL TRACK

D96071-

base number

Finish Options

 $1. To \ build\ a\ product\ code\ in\ our\ configurator\ select\ the\ specify\ button\ on\ the\ base\ model\ \#\ product\ page$

2. To build a manual product code on this datasheet choose from the options listed below in blue font and add the suffix to the base model #

GENERAL

Series: Haul	
Brand: Milan	
Division: Design	
Mounting Type: Track	
Mounting Location: Ceiling	
Subcategory: Spots	

Subcategory: Spots		
PHYSICAL		
Shape: Cylinder		
Diameter (mm): 55		
Diameter (in): $2\frac{3}{16}$		
Height (mm): 203		
Height (in): 8		
Max. Overall Height (mm): 1300		
Max. Overall Height (in): 51 $\frac{3}{16}$		
Light Distribution: Direct		
Fixture Finish: MWL / MBQ		
Fixture Material: Extruded Aluminum		

ELECTRICAL

Lamp Type: LED
Input Wattage (W): 7
Dimming: Electronic Low Voltage Dimming
Input Voltage (V): 120Vac Direct Line

LED

Number of LEDs: 1 Color Temperature (°K): 3000		
CRI: >90 CRI		
Lamp Life (hrs): 50000		

OPTICAL

Reflector: 35		
Beam Angle: 35		

RATINGS AND CERTIFICATIONS Certified By: Certified for North American Standards

	IP rating: IP20	

PROJECT				
TYPE				
SPECIFIER				
QUANTITY				
DATE				





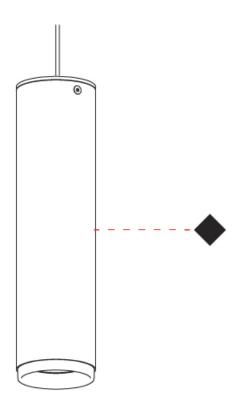




HAUL TRACK

D96071-

PROJECT	
TYPE	
SPECIFIER	
QUANTITY	
DATE	





HAUL TRACK

D96073-

base number

Options

 $1. To \ build\ a\ product\ code\ in\ our\ configurator\ select\ the\ specify\ button\ on\ the\ base\ model\ \#\ product\ page$

2. To build a manual product code on this datasheet choose from the options listed below in blue font and add the suffix to the base model #

GENERAL

	Series: Haul
	Brand: Milan
	Division: Design
	Mounting Type: Track
Mounting Location: Ceiling	
	Subcategory: Spots

PHYSICA

PHYSICAL
Shape: Cylinder
Diameter (mm): 55
Diameter (in): 2 $\frac{3}{16}$
Height (mm): 203
Height (in): 8
Max. Overall Height (mm): 1300
Max. Overall Height (in): 51 $\frac{3}{16}$
Light Distribution: Direct
Fixture Finish: MWL / MBQ
Fixture Material: Extruded Aluminum

ELECTRICAL

Lamp Type: LED
Input Wattage (W): 7
Dimming: Electronic Low Voltage Dimming
Input Voltage (V): 120Vac Direct Line

LED

Number of LEDs: 1		
Color Temperature (°K): 3000		
Max. Delivered Lumen (lm): 665		
CRI: >90 CRI		
Lamp Life (hrs): 50000		

OPTICAL

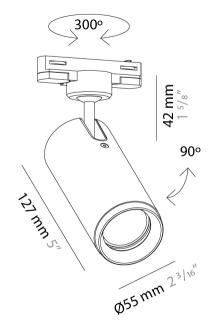
Reflector*: 35		
Beam Angle: 35		

RATINGS AND CERTIFICATIONS

C	ertifiea By	: Certified i	for North	American S	tandards







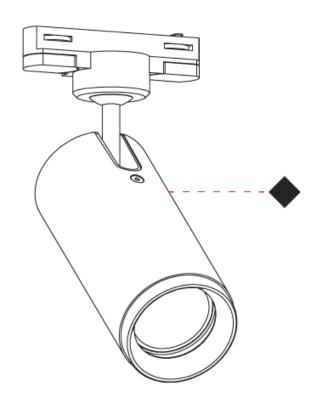




HAUL TRACK

D96073-

PROJECT	
TYPE	
SPECIFIER	
QUANTITY	
DATE	







HAUL

	PROJECT
	TYPE
	SPECIFIER
	QUANTITY
	DATE

Fixture Finish



Digital: Not all screens are calibrated the same, and therefore, colors will appear differently between screens. **Physical:** When texture is involved, there will be variations in color, character and tone within a product series and between product families.





HAUL

PROJECT
TYPE
SPECIFIER
QUANTITY
DATE

LEGEND

\downarrow	floor-mounted	¥	pivotable	*	special LED (upon request) RGB, RGBW, tunable, gold+, meat+, art+, fashion+
ラ	wall and ceiling: recessed and surface mounted	S	rotating	0	warm dim / natural dimming LED
1	ceiling-mounted and wall-mounted	Œ	illuminate tilted	0	rechargeable battery powered
\rightarrow	wall-mounted	I	color of suspension cable	ill neo	fixture with natural vivid LED (upon request)
Y	omni-directional light distribution	1	length of suspension cable	CRI	color rendering index
Ä	direct light distribution		reflector degree selection	(K)	color temperature
X	direct/indirect light distribution	s s	super spot	(M)	lumen (luminous flux)
Y	indirect light distribution	*	lens	₩	efficacy (lumens per watt)
	asymmetric light distribution	8	lens pack	UGR	Unified Glare Rating (UGR) range from 5-40
A	aura light distribution	0	shine ring	*	marine grade (AISI 316 stainless steel)
R	round wall or ceiling cut-out	0	integrated shine ring with diffuser	3	walk on
Z)	square wall or ceiling cut-out		free individual colors 01-29	②	drive on
4	the supplied jig specifies the cutout dimensions	ē	individual colors: 00 (free of charge), 01-25 (extra charge)	DSC	Dark Sky Compliance
G +.→	minimum distance (meters) lamp - object	♦	luminaire part to be colored (F1)	Ġ	Americans with Disabilities Act (less than 4" off the wall located between 27"-84" from floor)
$\hat{\pm}$	recessed depth		luminaire part to be colored (F2)		lamp protected against explosion
	ceiling thickness in mm		luminaire part to be colored (F3)		blown glass using traditional methods by master glass blower
1	ceiling thickness selection		luminaire part to be colored (F4)	()	acoustic material
	dimmable DP (phase), DV (0-10V), DD (dali), DS (step-dim)	•	luminaire part to be colored (F5)		protection class I, protection insulation
	included or excluded LED driver/transformer/ control gear	•	color of 3-circuit adaptor		protection class II, protection insulation
8	separately switchable	\odot	indirect diffuser	. (1)	ETL Certified to UL and CSA Standards
9	sensor	O	direct diffuser	շ (Մ) տ	UL Certified to UL and CSA Standards
	remote control	1	ball-proof (upon request)	(1)	CSA Certified to UL and CSA Standards
J	available upon request	0	accessory	Z)	Certified for North American Standards

IP RATING

IP20	protected against ingress of solid bodies greater than 12.5mm (finger)
IP33	protected against ingress of solid bodies greater than 2.5mm protected against sprays of water up to 60 degrees from the vertical (rain)
IP40	protected against ingress of solid bodies greater than 1mm (wire) no protection against the ingress of moisture
IP43	protected against ingress of solid bodies greater than 1mm (wire) protected against sprays of water up to 60 degrees from the vertical (rain)
IP44	protected against ingress of solid bodies greater than 1mm (wire) protected against water splashed from all directions
IP54	protected against limited ingress of dust (wet rooms/covered outdoor areas) protected against water splashed from all directions
IP65	protected against ingress of dust protected against jets of water
IP66	protected against ingress of dust protected against powerful jets of water or heavy seas
IP67	protected against ingress of dust protected against immersion of water between 15cm - 1m for 30 minutes
IP68	protected against ingress of dust protected against immersion of water under pressure for long periods

IK RATING

above the surface)

100000	288 (400 C) - 26 5 (100 C) - 26 5 (
IK02	protected against 0.2 joules impact (equivalent to 0.25kg mass dropped from 80mm above the surface)
ІКОЗ	protected against 0.35 joules impact (equivalent to 0.25kg mass dropped from 140mm above the surface)
IK04	protected against 0.5 joules impact (equivalent to 0.25kg mass dropped from 200mm above the surface)
IK05	protected against 0.7 joules impact (equivalent to 0.25kg mass dropped from 280mm above the surface)
IK06	protected against 1 joules impact (equivalent to 0.25kg mass dropped from 400mm above the surface)
IK07	protected against 2 joules impact (equivalent to 0.5kg mass dropped from 400mm above the surface) $$
IKOB	protected against 5 joules impact (equivalent to 1.7kg mass dropped from 300mm above the surface)
IK09	protected against 10 joules impact (equivalent to 5.0kg mass dropped from 200mm above the surface)

protected against 20 joules impact (equivalent to 5.0kg mass dropped from 400mm above the surface)

protected against 0.14 joules impact (equivalent to 0.25kg mass dropped from 56mm